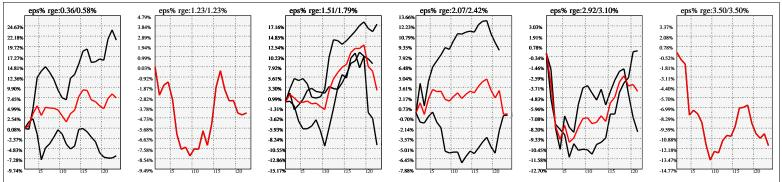



Company Snapshot: CNM

Date	Rev. \$\$	Profit R:	Gross Profit	ebitda	ebitda R:	eps	eps%	Dbt. Exp	Dbt. R:	Net Inc.	NetI R:	
2023-01-29	6.651B	0.27	1.795B	923.0M	0.14	3.43	15.9%	66.0M	0.00992	581.0M	0.0874	Earnings Harmonics
2022-01-30	5.004B	0.26	1.280B	575.0M	0.11	1.41	6.0%	98.0M	0.01958	225.0M	0.0450	19.47%
2021-01-31	3.642B	0.24	878.4M	338.2M	0.09	0.15		139.1M	0.03819	44.5M	0.0122	10.95%
2020-01-31	3.389B	0.23	789.0M	293.0M	0.09	0.15		113.0M	0.03334	36.0M	0.0106	6.69%
2019-01-31	3.202B	0.22	708.1M	260.7M	0.08	0.15		101.1M	0.03158	36.6M	0.0114	-1.83%
												-6.09%
												-10.35%
												18.87%
		1										-23,13%

Earnings Quadrature: Size[6]



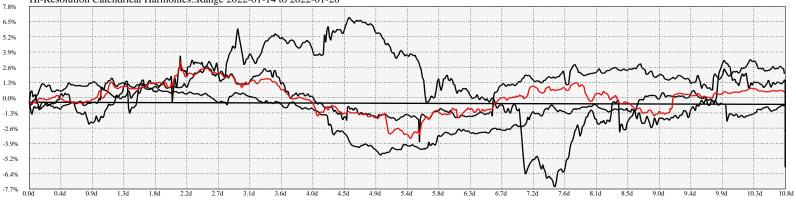
Earnings Frequency Spectrum: 0.36% to 3.37%



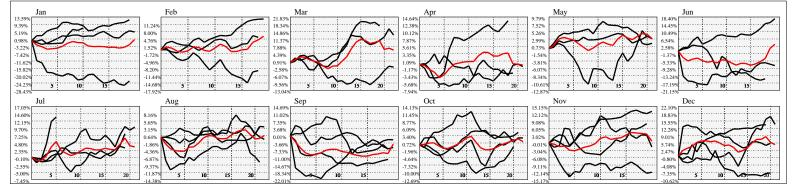
Earnings Calendar As of: 2025-Jan-17

Date	days	eps \$	Earnings Est.	

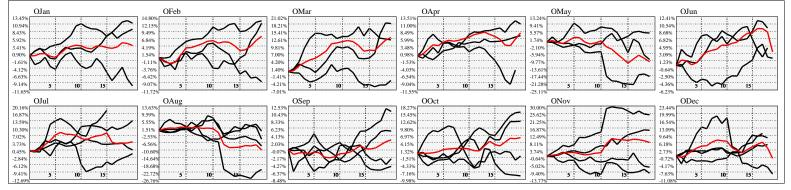
Hi-Resolution Calendrical Harmonics..Range 2022-01-14 to 2022-01-28



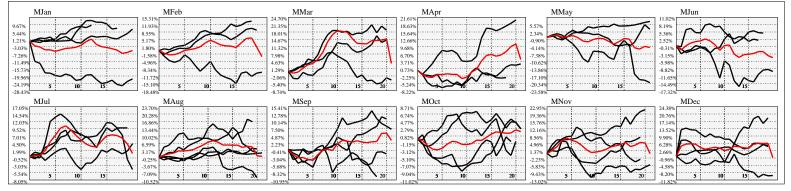
Calendrical Harmonics Standard..



Calendrical Harmonics 3rd Friday ...



Calendrical Harmonics Moon Aligned.



Calendrical Harmonics Weekly w/ Day Of Week Alignments ...

